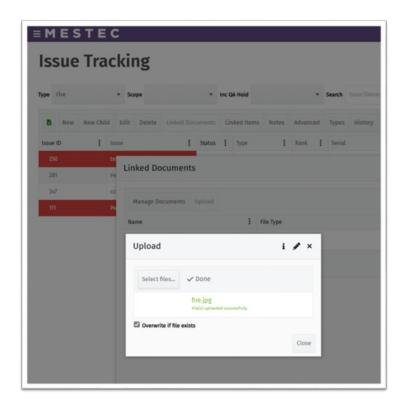
Link Documents and Images to Issues

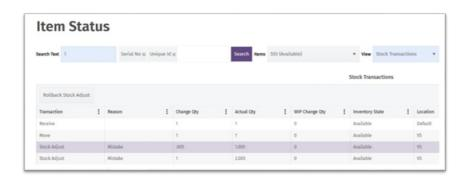
With release 6.12.0, images and documents can now be linked to issues. Users can either link an existing fileor upload a new file. Just begin at the Issue Tracking screen, select the issue, then select Linked Documents.



Item Status Upgrades

We have three upgrades to the Item Status screen:

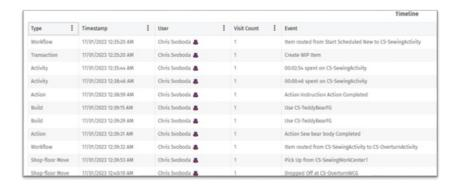
1. The Stock Transactions view will now show stock adjustments made from inside the workflow and from stock.



2. The Summary view will now show the asset status of the workcentre.



3. The Timeline view will now show Shop-floor Moves and successful label Print actions.



New Operator Button - Continue and Return to Workstation

We have added a new button for operators. 'Continue-Return to Workstation' allows operators to stay booked on to a job but still have the ability to return back to the workstation. This feature is for operators that routinely book onto multiple jobs simultaneously and would like to bounce between them without booking off.



By Customer Request...

- All version names can now standardized and can be saved with up to 50 characters.
- The Order Qty column has been added to the Planned Work List grid.
- We have improved the load speed on PowerBI reports.
- The naming conventions for all new notes have been standardized.
- New permission Manage Job Documents allows the user to add documents to jobs.
- The Activities grid can now be exported to excel.